

## MC12-2000 SPECIFICATIONS

The MC12 is a six-axis transducer with threaded inserts in its top surface and a flanged base for t-slot mounting, making it an ideal sensor for the manufacturing and machining measurements. A high-strength aluminum alloy (7075-T6) is used throughout to withstand harsh manufacturing and testing environments. A durable anodized finish protects the exterior from corrosion while elastomeric 0-ring seals protect the strain gages and wiring. Internal potting of the strain gages further insures long life and consistent, reliable performance.



Units: Metric ▼ Capacity: 8896 N ▼

Dimensions(WxLxH)	305 x 406 x 78.74 mm	IP Rating	IPnull		
Weight	22.73 Kg.	Sensing elements	Strain gage bridge		
Channels	Fx, Fy, Fz, Mx, My, Mz	Amplifier	Required		
Body Material	Aluminum	Analog outputs	6 Channels		
Temperature range	-17.78 to 51.67°C	Digital outputs	None		
Excitation	10V maximum	Crosstalk	< 2% on all channels		
Fx, Fy, Fz hysteresis	± 0.2% full scale output	Fx, Fy, Fz non-linearity	± 0.2% full scale output		

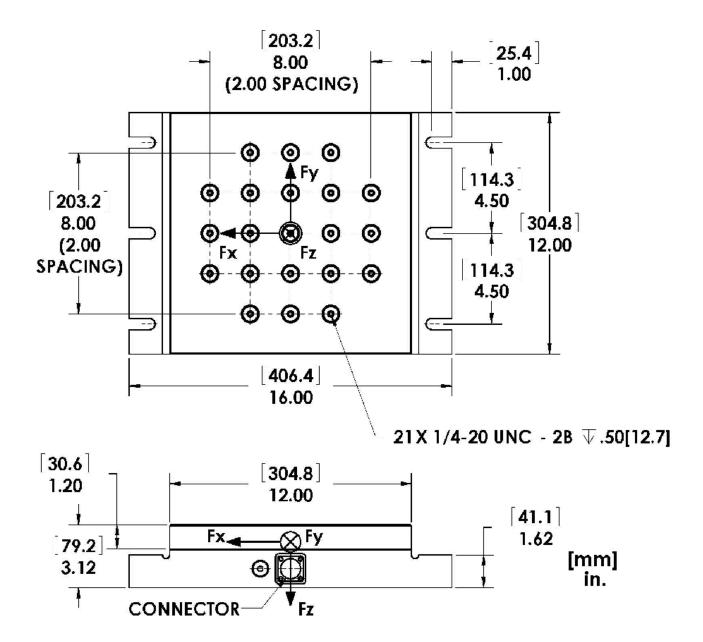
Channel	Fx	Fy	Fz	Units	Mx	Му	Mz	Units
Capacity	4448	4448	8896	Ν	1355	1355	678	N-m
Sensitivity	0.337	0.337	0.0854	μν/ν-Ν	1.24	1.24	2.92	μν/v-N-m
Natural frequency	580	580	1100	Hz	-	-	-	Hz
Stiffness (X 105)	421	421	2805	N/m	-	-	-	N-m/rad

Resolution To determine the resolution of your system, please use our <u>Output Calculator</u>.

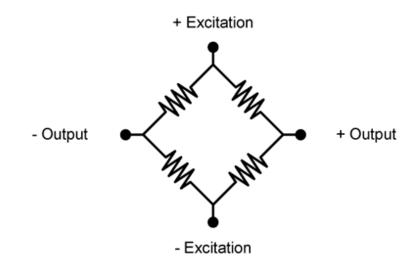
Published specifications subject to change without notice.

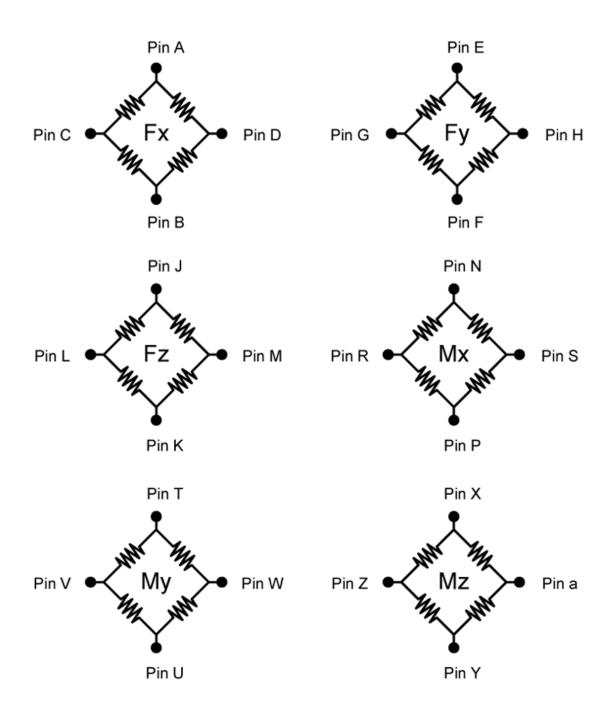
Last modified:2016-08-23

TECHNICAL DRAWINGS
Footprint Drawing (click on image to enlarge)
Electrical Drawing (click on image to enlarge)
TECHNICAL DRAWING
Footprint Drawing



**Electrical Drawing** 





Bridge Fz = 350 ohms
Bridges Fx; Fy; Mx; My; Mz = 700 ohms
Connector Type:
Souriau 851-02E16-26P50-44