

FS6-500 SPECIFICATIONS

The FS6 is a verstiale force transducer, offering accurate measurement of forces and moments in one of our most compact sensor designs. The body of the load cell is manufactured from a high-strength aluminum alloy with a durable anodized finish. Both its top and bottom surfaces are equipped with threaded holes for mounting.



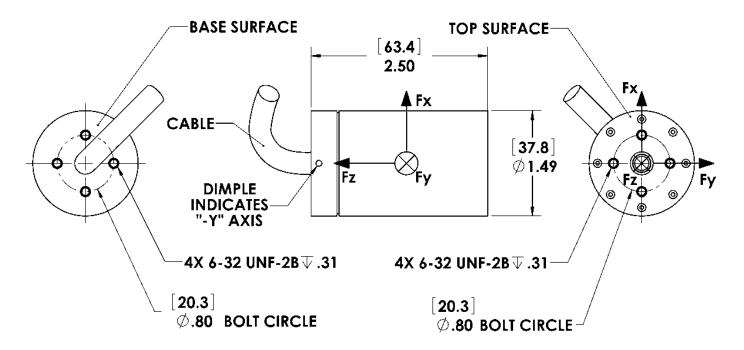
Units: Metric ▼ Capacity: 2224 N ▼

Dimensions(LxDia)	63.5 x 37.85 mm			IP Rating			IP50	
Weight	0.1 Kg.			Sensing elements			Strain gage bridge	
Channels	Fx, Fy, Fz, Mx, My, Mz			Amplifier			Required	
Body Material	Aluminum			Analog outputs			Six channels	
Temperature range	-17.78 to 51.67°C			Digital outputs			None	
Excitation	10V maximum			Crosstalk			< 2% on all channels	
Fx, Fy, Fz hysteresis	± 0.2% full scale output			Fx, Fy, Fz non-linearity			± 0.2% full scale output	
Channel	Fx	Fy	Fz	Units	Mx	Му	Mz	Units
Channel Capacity	Fx	Fy	Fz 2223	Units	Mx 56	My 56	Mz 28	Units N-m
		·····				·····		
Capacity	1112	1112	2223	N	56	56	28	N-m
Capacity Sensitivity	1112	1112	2223	Ν μν/ν-Ν	56	56	28	N-m μv/v-N-m

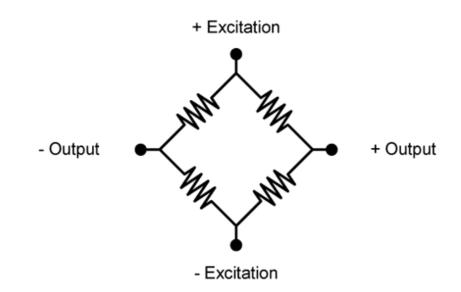
Published specifications subject to change without notice.

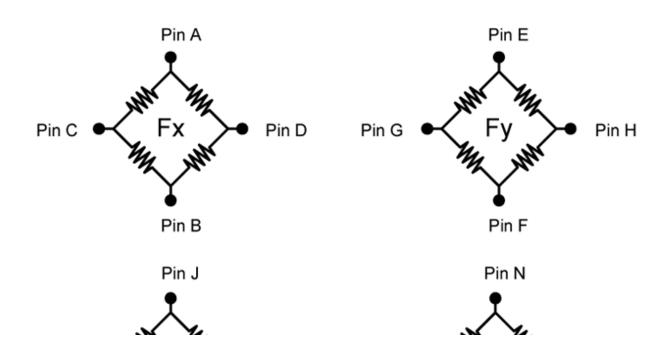
Last modified:2016-08-23

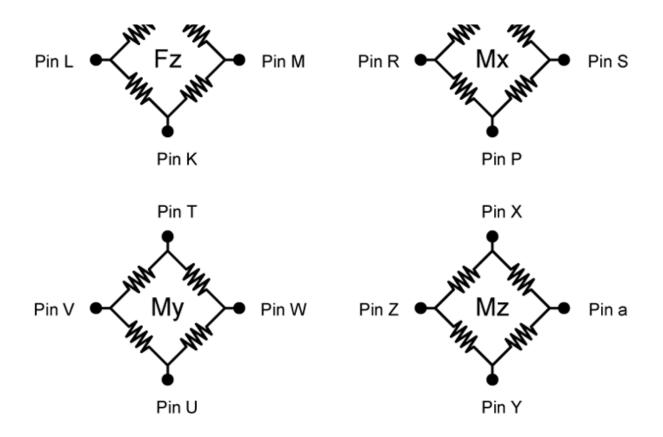
TECHNICAL DRAWINGS
Footprint Drawing (click on image to enlarge)
Electrical Drawing (click on image to enlarge)
TECHNICAL DRAWING
Footprint Drawing



Electrical Drawing







Bridge Fz = 700 ohms
Bridges Fx; Fy; Mx; My; Mz = 350 ohms
Connector Type:
Souriau 851-02E16-26P50-44

© Advanced Mechanical Technology, Inc. 176 Waltham Street, Watertown, MA 02472-4800 USA 1-617-926-6700