

High Capacity Load Button with Threaded/Tapped Holes



FEATURES

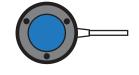
- Ultra low deflection
- Robust strain relief
- 17-4 PH stainless-steel construction
- For use in compression
- Utilizes metal foil strain gauge technology
- Includes bottom mounting provisions



Active End

Fixed End





Top view

Bottom view

SPECIFICATIONS	
PERFORMANCE	
Nonlinearity	±0.5% of RO
Hysteresis	±0.5% of RO
Nonrepeatability	±0.1% of RO
ELECTRICAL	
Rated Output (RO)	2 mV/V nom
Excitation (VDC or VAC)	18 max
Bridge Resistance	700 Ohm nom
Insulation Resistance	≥500 MOhm @ 50 VDC
Connection	#24 AWG, 4 conductor, braided shielded Teflon cable 10 ft [3 m] long
Wiring/Connector Code	WC1
MECHANICAL	
Weight (approximate)	40 oz [1.1 kg]
Safe Overload	150% of RO
Deflection	See chart on next page
Material	17-4 PH stainless-steel
IP Rating	IP64
TEMPERATURE	
Operating Temperature	-60 to 200°F [-50 to 93°C]
Compensated Temperature	60 to 160°F [15 to 72°C]
Temperature Shift Zero	±0.01% of RO/°F [0.018% of RO/°C]
Temperature Shift Span	±0.02% of LOAD/°F [0.036% of LOAD/°C]
CALIBRATION	
Calibration Test Excitation	10 VDC
Calibration (standard)	5-pt Compression
Shunt Calibration Value	100 kOhm



+ Output (compression)

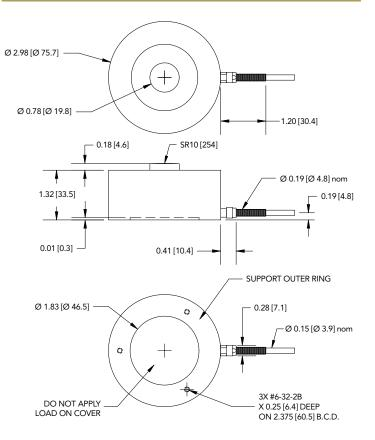




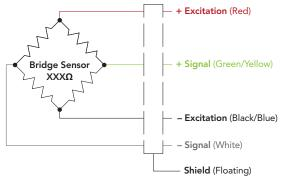




DIMENSIONS inches [mm]



WIRING CODE (WC1 WITH SHIELD)				
RED	+ EXCITATION			
BLACK	– EXCITATION			
GREEN	+ SIGNAL			
WHITE	– SIGNAL			
SHIELD	FLOATING			



CAPACITIES				
ITEM #	lb	N	FZ Deflection (in)	Natural Frequency (kHz)
FSH04033	50k	222400	0.0042	15.9

Drawing Number: FI1480

FUTEK reserves the right to modify its design and specifications without notice. Please visit www.futek.com/salesterms for complete terms and conditions.

10 Thomas, Irvine, CA 92618 USA

Tel: (949) 465-0900 Fax: (949) 465-0905













