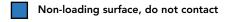




FEATURES

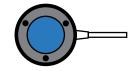
- Ultra low deflection
- Robust strain relief
- 17-4 PH stainless-steel construction
- For use in compression
- Utilizes metal foil strain gauge technology



Active End

Fixed End





Top view Bottom view

+ Output (compression)

SPECIFICATIONS		
PERFORMANCE		
Nonlinearity	±0.5% of RO	
Hysteresis	±0.5% of RO	
Nonrepeatability	±0.1% of RO	
ELECTRICAL		
Rated Output (RO)	2 mV/V nom	
Excitation (VDC or VAC)	18 max	
Bridge Resistance	700 Ohm nom	
Insulation Resistance	≥500 MOhm @ 50 VDC	
Connection	#24 AWG, 4 conductor, braided shielded Teflon cable 10 ft [3 m] long	
Wiring/Connector Code	WC1	
MECHANICAL		
Weight (approximate)	10.4 oz [294.8 g]	
Safe Overload	150% of RO	
Deflection	See chart on next page	
Material	17-4 PH stainless-steel	
IP Rating	IP64	
TEMPERATURE		
Operating Temperature	–60 to 200°F [–50 to 93°C]	
Compensated Temperature	60 to 160°F [15 to 72°C]	
Temperature Shift Zero	±0.01% of RO/°F [0.018% of RO/°C]	
Temperature Shift Span	±0.02% of LOAD/°F [0.036% of LOAD/°C]	
CALIBRATION		
Calibration Test Excitation	10 VDC	
Calibration (standard)	5-pt Compression	
Shunt Calibration Value	100 kOhm	





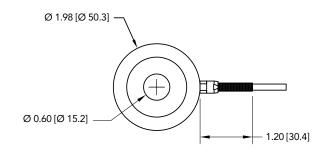


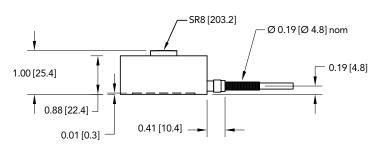


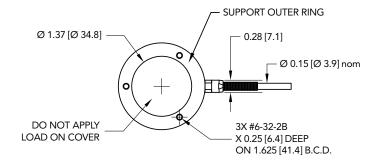




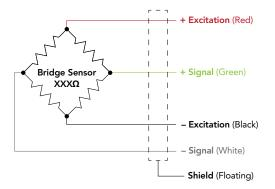
DIMENSIONS inches [mm]







WIRING CODE (WC1 WITH SHIELD)			
RED	+ EXCITATION		
BLACK	– EXCITATION		
GREEN	+ SIGNAL		
WHITE	– SIGNAL		
SHIELD	FLOATING		



CAPACITIES				
ITEM #	lb	N	Deflection (in)	Natural Frequency (kHz)
FSH04092	15k	66720	0.0027	18.6
FSH04093	20k	88960	0.0032	19.2
FSH04094	30k	133440	0.0037	20

Drawing Number: FI1436

FUTEK reserves the right to modify its design and specifications without notice. Please visit www.futek.com/salesterms for complete terms and conditions.

10 Thomas, Irvine, CA 92618 USA

Tel: (949) 465-0900 Fax: (949) 465-0905













