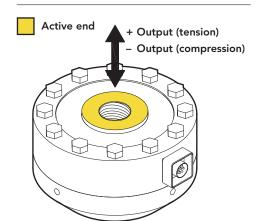
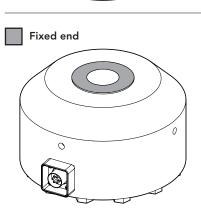




FEATURES

- Low profile design with tension base
- For use in both tension and compression
- Utilizes metal foil strain gauge technology
- Highly resistant to off-axis loading





SPECIFICATIONS	
PERFORMANCE	
Nonlinearity	±0.1% of RO
Hysteresis	±0.2% of RO
Nonrepeatability	±0.02% of RO
ELECTRICAL	
Rated Output (RO)	4 mV/V nom
Excitation (VDC or VAC)	20 max
Bridge Resistance	350 Ohm nom
Insulation Resistance	≥500 MOhm @ 50 VDC
Connection	6 Pin BENDIX Receptacle (PT02E-10-6P)
Connector Code	CC1 Standard/CC1T
MECHANICAL	
Weight (approximate)	20 lb [9.1 kg]
Safe Overload	150% of RO
Material	17-4 PH stainless-steel
IP Rating	IP65
TEMPERATURE	
Operating Temperature	-60 to 200°F [-50 to 93°C]
Compensated Temperature	60 to 160°F [15 to 72°C]
Temperature Shift Zero	±0.001% of RO/°F [0.0018% of RO/°C]
Temperature Shift Span	±0.002% of Load/°F [0.0036% of Load/°C]
CALIBRATION	
Calibration Test Excitation	10 VDC
Calibration (standard)	5-pt compression
Calibration (available)	5-pt tension
Shunt Calibration Value	30 kOhm





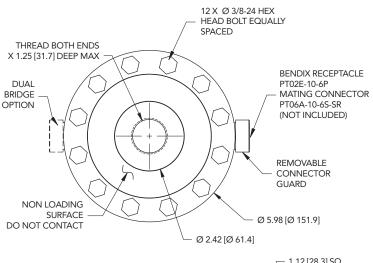






Model LCF505

DIMENSIONS inches [mm]



	Ø 2.42 [Ø 01.4]		
	1.12 [28.3] SQ.		
3.50 [88.9]	Q 2.52 [64.0]		
-	Ø 2.25 [Ø 57.2] 4 X Ø 0.25 [Ø 6.4] 0.05 [1.3]		

CAPACITIES						
ITEM #	lb	N	Thread	Deflection (in)	Natural Frequency (Hz)	
FSH02767	25000	111200	1 1/4-12	0.002	7100	
FSH02925			M33 X 2			
FSH02768	50000	222400	1 1/4-12	0.003	8200	
FSH02962			M33 X 2			

BENDIX 6-PIN (CC1/CC1T)				
PIN	COLOR	DESCRIPTION	TEDS DESCRIPTION	
Α	Red	+ Excitation	+ Excitation	
В	Black	– Excitation	– Excitation	
С	Green	+ Signal	+ Signal	
D	White	– Signal	– Signal	
E	Orange	+ Sense	TEDS Data	
F	Blue	– Sense	TEDS GND	



Sensor Receptacle View

Drawing Number: FI1098-D

FUTEK reserves the right to modify its design and specifications without notice. Please visit www.futek.com/salesterms for complete terms and conditions.

10 Thomas, Irvine, CA 92618 USA

Tel: (949) 465-0900 Fax: (949) 465-0905









